etCon 2401

# JetCon 2401

# Industrial Serial to Fiber Media Converter





- 3-in-1 RS232/422/485 to serial fiber media converter
- Easy DIP switch configuration to change serial modes without resetting converter
- Extended serial signal through multi-mode fiber 5KM or single-mode fiber to 40KM
- PTP or SFR transmission mode for serial fiber ring communication
- Auto Baud rate Detection, Selection and Direction
- High Level Immunity with 15KV ESD Protection
- Two-way 120 ohm Line Terminator Embedded
- Dual modes for power input, AC 24V(12~32V)/ DC 24V(12~48V)
- -20~70°C operating temperature for hazardous environment applications

# **Overview**

JetCon 2401 is a 1-port RS232/422/485 serial to fiber media converter with extended fiber transmission. Single-mode and Multi-mode fiber optic ports meet your needs for long distance transmission up to 40KM. JetCon 2401 will automatically detect the data baud rate of the connected full-duplex serial device, ranging from 300 to 921,600bps.By moving up the DIP switch, JetCon2401 supports brilliant auto setting function without system power reset to change serial interface, fiber wiring architecture and termination of receiver and transmission line. Also JetCon 2401 is specially designed for applications requiring

good immunity of EMI/EMS such as power distribute substation, rail and traffic control signification system under severe electromagnetic interference and wide temperature range from  $-20 \sim 70^{\circ}$ C.

When you are ready to install JetCon 2401, you will find out that it can be easily wall mounted and be mounted directly on DIN rail. AC 24V(12~32V) or DC 24V(12~48V) is available for different operating environments. With IP 30 rigid aluminum case, stronger CE/FCC regulatory approvals, and 5-year global warranty, JetCon 2401 series are your reliable choices for hazardous applications.

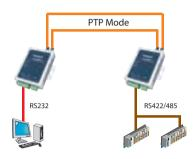


# **▲** Application

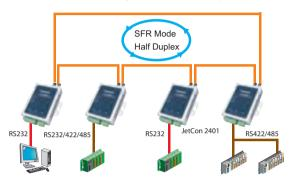
The JetCon 2401 series supports two transmission configurations, Peer to Peer in full duplex and Serial Fiber Ring (SFR) in half duplex. In a Peer-to-Peer configuration, two fibers are required between the

two converters, one for data in each direction (RX and TX). To expand the number of connected serial devices and connect the fiber transmitter to the rest of the slaves and eventually back to the master node.

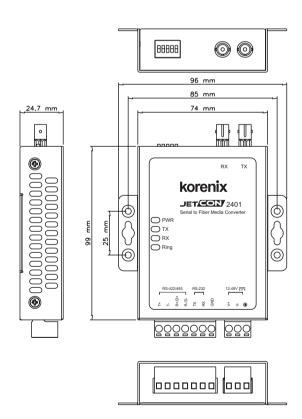
## Peer to Peer Serial Communication (PTP)



# Serial Fiber Ring Communication (SFR)



# **■** Dimensions (Unit –mm)



# Industrial Serial to Fiber Media Converter

# **■** Specification

## **Technology**

#### Standard:

EIA/TIA-232 RS-232 (ITU-T v.28) EIA/TIA-422 RS-422 (ITU-T v.11) EIA/TIA-485 RS-485 (ISO/IEC8284)

#### Serial Interface:

RS-232 2-wires, RS-422 4-wires, RS-485 2/4-wires Architecture: PTP mode: Peer To Peer wiring in Full or Half

SFR mode: Serial Fiber Ring in Half Duplex

## Interface

# Number of Ports:

1 x RS-232/RS-485/RS-422 serial port 1 x Fiber Transmit port, 1 x Fiber receive port

#### Connectors:

Serial port: 7-pin removable terminal block

Fiber port: 1 x Duplex ST

Power input: 3-pin removable terminal block with earth

Transmit Baud Rate: 300bps to 921.6Kbps

# Link distance: RS-232: 50 feet RS-422: 4000 feet RS-485: 4000 feet

Multi-mode fiber: 50/125um or 62.5/125um, max. distance

Single-mode fiber: 8/125um, 9/125um max. distance 40KM

## Serial signal:

RS-232: TxD, RxD, Signal Ground.

RS-422: TxD+, TxD-, RxD+, RxD-, Signal Ground

RS-485 4 wires: TxD+, TxD-, RxD+, RxD-, Signal Ground.

RS-485 2 wires: Data+, Data-, Signal Ground.

## **Configuration DIP Switch:**

Switch 1 and 2: serial interface mode select.

Switch 3: RX 120ohm terminator Disable (off)/Enable (on) Switch 4: TX 120ohm terminator Disable (off)/Enable (on)

Switch 5: PTP mode (off) / SFR mode (on).

# **Diagnostic LED:**

Power LED: Power 1 (Green)

TX (Green): Serial port is on transmitting data. RX (Yellow): Serial port is on receiving data.

Ring mode (Green): Working on SFR (Serial Fiber Ring)

mode.

# **Power Requirements**

System Power: Positive or negative power system. DC 24V (12~48V) with reverse polarity protection.

AC 24V (AC12~32V, 50/60Hz) Provides 0.65A over current protection

Power Consumption: 1.5Watts @ 24V(Maximum)

#### Mechanical

Installation: DIN-Rail mount or desktop Case: IP-30 grade aluminum metal case

Dimension: 24.7mm(H) x 96mm (W) x 99mm (L) with DIN

Weight:

0.24kg with package 0.135kg without package

#### **Environmental**

Operating Temperature: -20 ~70°C

Operating Humidity: 5% ~ 95% (non-condensing)

Storage Temperature: -40 ~ 80°C

Storage Humidity: 5%~ 95% (non-condensing)

#### **Regulatory Approvals**

EMI: FCC Class B; CE/EN55022:2003, class B; CE/ EN61000-3-2:2001 Harmonic Test CE/EN61000-3-3:1995 Flicker test

## FMS:

EN61000-4-2:1998. ESD Testing. Level 3(Contact +/- 6KV. Air +/-8KV) with Criterion performance A), port to port (serial line, fiber port), port to power (serial to power, fiber to

EN61000-4-3:1998, RS testing, Level 3 (10V/m) with criterion performance A

EN61000-4-4:1995, EFT testing, Level 3 (Power supply:+/-2kV/5Khz; I/O:+/- 1Kv,5Khz), with criterion performance A EN61000-4-5:1995, Surge test, Level 3 (L-N: +/- 2Kv), with criterion performance A

EN61000-4-6:1996, CS testing, Level 3, with criterion performance A

Safety: CE/EN60950 Shock: IEC60068-2-27 Vibration: IEC60068-2-6 Free Fall: IEC60068-2-32 Warranty: 5 Years

# Ordering Information

# JetCon 2401-m Industrial Serial to Fiber Media Converter, ST, Multi-mode/5KM

## Includes:

- JetCon 2401-m
- Quick Installation Guide

# JetCon 2401-s Industrial Serial to Fiber Media Converter, ST, Single-mode/40KM

## Includes:

- JetCon 2401-s
- Quick Installation Guide